### Mine safety performance overview



## Fatal injuries 2 INCREASE OF 2 IN 2018-19 FROM 0 IN 2017-18



### Metalliferous mine

A contract worker suffered spinal injuries from a fall from an elevated work platform. The scissor lift's front and left side guard rails had been removed to move it under a steel structure. While on the scissor lift platform using its control unit, the worker lost balance and fell off the platform from a height of about one metre. The worker experienced a series of complications secondary to surgery and passed away six weeks after the incident.

See Investigation Information Release IIR18-14 for more information

### **Coal mine**

A tyre maintenance worker was fatally injured when a large earthmoving tyre fell from a tyre handler at the mine's heavy vehicle wash bay. The tyre maintenance worker and another worker had removed the tyre from a water cart at a service bay with the tyre handler. The tyre handler was then used to take the tyre to the nearby wash bay for cleaning. At some point during the cleaning process, the tyre fell onto the tyre maintenance worker. Other workers responded to the scene and initiated the mine's emergency response procedures.

See investigation report and animation for more information.

Serious injuries 93 INCREASE OF 11 IN 2018-19 FROM 82 IN 2017-18



### **Fatal and serious injuries**

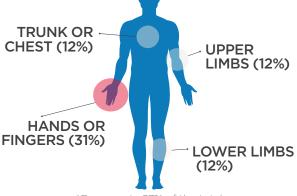
Fatal and serious injuries snapshot

#### **MECHANISM**

Being hit by moving object (41%)

Falls, trips and slips of a person (29%)

\*Represents 70% of the total



\*Represents 67% of the total

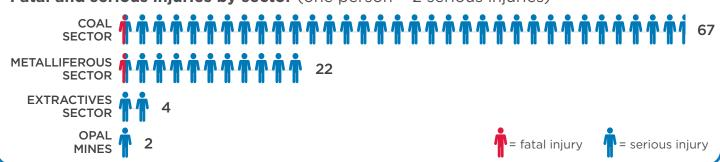
### **NATURE OF INJURY**

Fracture (52%)

Wounds. lacerations. amputations and internal organ damage (24%)

\*Represents 76% of the total

**Fatal and serious injuries by sector** (one person = 2 serious injuries)





**S** LOST TIME INJURIES

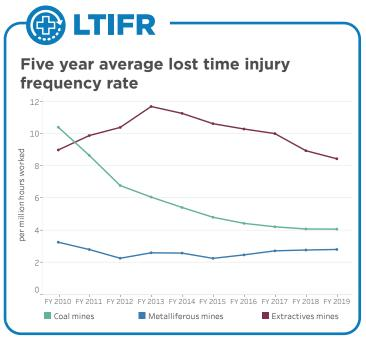


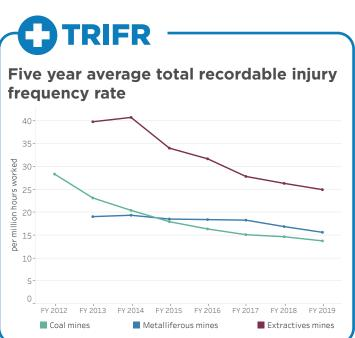


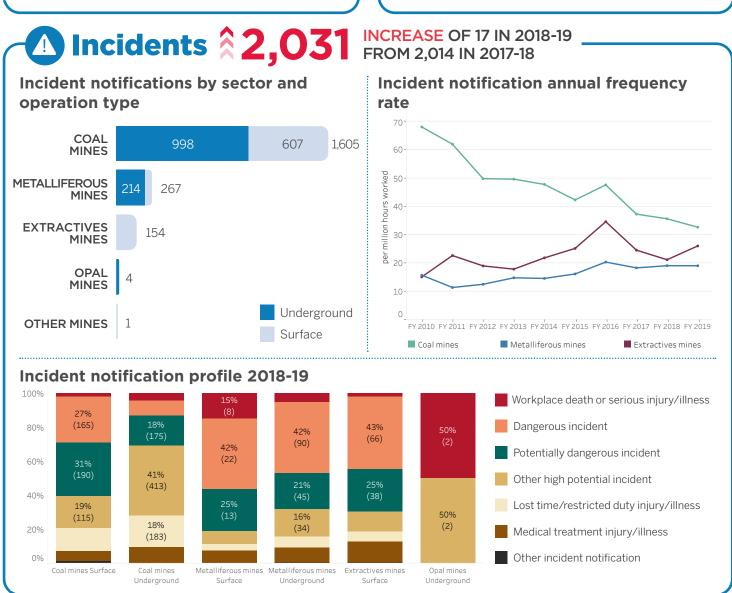


**DECREASE OF 16 IN 2018-19** 

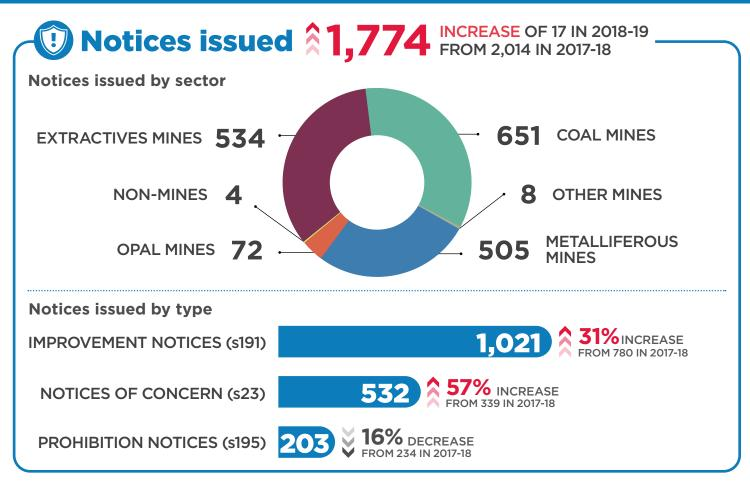
### Mine safety performance overview







### Mine safety performance overview



# **○ Hours worked 69.1m** INCREASE OF 4.3m IN 2018-19 FROM 64.8m IN 2017-18

Total hours worked in 2018-19

COAL MINES
49.2
million hours
worked

METALLIFEROUS
MINES

14.0
million hours
worked

EXTRACTIVES MINES

5.9
million hours worked

EMPLOYEES

37.0
million hours
worked

OTHER (INC. CONTRACTORS)

32.1
million hours worked

## For more information

This overview was first published in August 2020 with data current at May 2020.

To read the full **Mine Safety Performance Report for 2018 - 2019**, and other safety publications, visit our website: <u>resourcesregulator.nsw.gov.au</u>

© State of New South Wales through Regional NSW 2020. You may copy, distribute, display, download and otherwise freely deal with this publication for any purpose, provided that you attribute Regional NSW as the owner. However, you must obtain permission if you wish to charge others for access to the publication (other than at cost); include the publication in advertising or a product for sale; modify the publication; or republish the publication on a website. You may freely link to the publication on a departmental website. Disclaimer: The information contained in this publication is based on knowledge and understanding at the time of writing (August 2020) and may not be accurate, current or complete. The State of New South Wales (including Regional NSW), the author and the publisher take no responsibility, and will accept no liability, for the accuracy, currency, reliability or correctness of any information included in the document (including material provided by third parties). Readers should make their own inquiries and rely on their own advice when making decisions related to material contained in this publication. DOC20/625400

